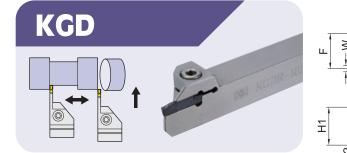


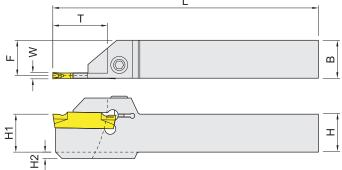
BORING BARS 内徑車刀

TOOLHOLDERS 小徑車刀

THREADING & GROOVING 子刀&開槽刀

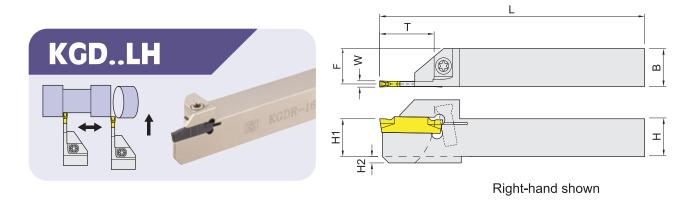
SMILLING MILLING 刀





## Right-hand shown

Item code		Dir	nensi	ons,m	Im		Width W(mm)	Insert	Screw	Wrench	Weight Kg
	H(H1)	В	L	F	Т	H2					
KGDR/L-1616K-2T13T	16	16	125	15.2	13		2.0	GDM2020	HTMT520	ETL25	0.25
KGDR/L-2020K-2T17T	20	20	125	19.2	17				HTMT525		0.39
KGDR/L-2525M-2T17T	25	25	150	24.2							0.74
KGDR/L-1616K-3T20T	16	16	125	14.8	20		3.0	GDM3020	HTMT520		0.27
KGDR/L-2020K-3T20T	20	20	125	18.8					HTMT525		0.39
KGDR/L-2525M-3T20T	25	25	150	23.8							0.74



Item code		Din	nensio	ons,m	m		Width W(mm)	Insert	Screw	Wrench	Weight
	H(H1)	В	L	F	Т	H2					Kg
KGDR/L-1010K-2TH13T	10	10	125	9.2	13	4	2.0	GDM2020	MS4013F	ETL15	0.10
KGDR/L-1212K-2TH13T	12	12	125	11.2		2					0.14
KGDR/L-1616K-2TH13T	16	16	125	15.2							0.25
KGDR/L-1212K-2TH17T	12	12	125	11.2	17	2					0.14
KGDR/L-1616K-2TH17T	16	16	125	15.2							0.25
KGDR/L-1212K-3TH16T	12	12	125	10.8	16	2	3.0	GDM3020			0.14
KGDR/L-1616K-3TH16T	16	16	125	14.8							0.25

※ 走心式刀 SWISS-TYPE

※ 刀片請參考 106 頁 Please refer to page 106 for insert.

SPARE PARTS 配件