

內徑車刀套筒 SLEEVES FOR BORING BARS

FIG-1



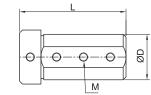
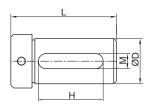


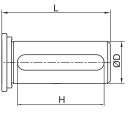
FIG-2









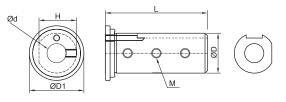


無水孔 Non-coolant	SHAPE	Dimensions,mm					Weight	無水孔		Dimensions,mm					Weight
		d	D	L	Н	М	(kg)	Non-coolant	SHAPE	d	D	L	Н	М	(kg)
NC1603	FIG-1	3	16	62	14.5	M4	0.11	NC2514	FIG-3	14	25	64	51	12	0.20
NC1604	FIG-1	4	16	62	14.5	M5	0.10	NC2515	FIG-3	15	25	64	51	12	0.19
NC1605	FIG-1	5	16	62	14.5	M5	0.08	NC2516	FIG-3	16	25	64	51	12	0.18
NC1606	FIG-1	6	16	62	14.5	M5	0.08	NC2517	FIG-3	17	25	64	51	12	0.17
NC1608	FIG-1	8	16	62	14	M5	0.07	NC2518	FIG-3	18	25	64	51	12	0.16
NC1610	FIG-1	10	16	62	14.2	M5	0.06	NC2520	FIG-3	20	25	64	51	12	0.13
NC1612	FIG-2	12	16	62	50	11	0.06	NC2522	FIG-3	22	25	64	51	12	0.10
NC2004	FIG-1	4	20	67	17.5	M5	0.17	NC3204	FIG-1	4	32	85	29.5	M6	0.56
NC2005	FIG-1	5	20	67	17.5	M5	0.17	NC3205	FIG-1	5	32	85	29.5	M6	0.53
NC2006	FIG-1	6	20	67	17.5	M6	0.16	NC3206	FIG-1	6	32	85	29.5	M6	0.55
NC2007	FIG-1	7	20	67	17.5	M6	0.15	NC3207	FIG-1	7	32	85	29.5	M6	0.53
NC2008	FIG-1	8	20	67	17.5	M6	0.14	NC3208	FIG-1	8	32	85	29.5	M6	0.54
NC2010	FIG-1	10	20	67	17.5	M6	0.13	NC3210	FIG-1	10	32	100	29.5	M8	0.60
NC2012	FIG-1	12	20	67	17.5	M6	0.12	NC3212	FIG-1	12	32	100	29.5	M8	0.58
NC2014	FIG-2	14	20	67	53	13	0.09	NC3214	FIG-1	14	32	100	29.5	M8	0.55
NC2015	FIG-2	15	20	67	53	13	0.08	NC3215	FIG-1	15	32	100	29.5	M8	0.55
NC2016	FIG-2	16	20	67	53	13	0.07	NC3216	FIG-1	16	32	100	29.5	M8	0.52
NC20S06	FIG-1	6	20	52	18.5	M6	0.13	NC3218	FIG-1	18	32	100	29.5	M8	0.49
NC20S08	FIG-1	8	20	52	18.5	M6	0.12	NC3220	FIG-2	20	32	100	77	14	0.40
NC20S10	FIG-1	10	20	52	18.5	M6	0.11	NC3222	FIG-2	22	32	100	77	14	0.36
NC20S12	FIG-1	12	20	52	18.5	M6	0.10	NC3225	FIG-2	25	32	100	77	14	0.28
NC20S16	FIG-2	16	20	52	39	11	0.06								

2| F|

水孔		[Weight				
Coolant	SHAPE	d	D	L	Н	Μ	(kg)
NC25-04A	FIG-4	4	25	64	23.5	M4	0.27
NC25-05A	FIG-4	5	25	64	23.5	M5	0.26
NC25-06A	FIG-4	6	25	64	23.5	M6	0.26
NC25-07A	FIG-4	7	25	64	23.5	M6	0.25
NC25-08A	FIG-4	8	25	64	23.5	M6	0.25
NC25-09A	FIG-4	9	25	64	23.5	M6	0.24
NC25-10A	FIG-4	10	25	64	23.5	M6	0.23
NC25-11A	FIG-4	11	25	64	23.5	M6	0.23
NC25-12A	FIG-4	12	25	64	23.5	M6	0.22
NC25-13A	FIG-4	13	25	64	23.5	M6	0.20

FIG-4



※目錄中規格和工具尺寸如有變更,依實際出貨為主,本公司保有異動權利。 We reserve the right to amend the design or specification of our products. The final dimensions are subject to our supply.