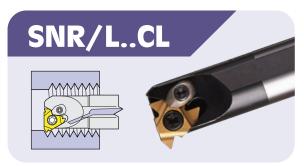
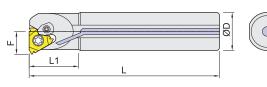
INTERNAL THREADING BORING BARS



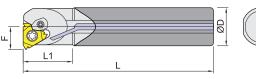






Coolant steel shank+clamp (right shown) 中心出水鋼柄+壓板 右向示意圖







Coolant carbide shank+clamp (right shown) 中心出水鎢鋼柄+壓板 右向示意圖

	Steel shank	Item code	Dimensions,mm			Insert		Spare	Weight		
	無水孔Non-coolant	水孔Coolant	D	L	L1	F	dmin	螺紋加工 Threading	槽加工 Grooving	parts	Kg
	SNR/L-0020R-16CL	SNR/L-A0020R-16CL	20	200	40	12	24	16NR/L	16NRG	1	0.49
	SNR/L-0025R-16CL	SNR/L-A0025R-16CL	25	200	45	14.5	29				0.77
	SNR/L-0032S-16CL	SNR/L-A0032S-16CL	32	250	45	18.5	36				1.58
	SNR/L-0040T-16CL	SNR/L-A0040T-16CL	40	300	60	22	44				2.96
	SNR/L-0040V-16CL	SNR/L-A0040V-16CL	40	400	60	22	44				3.94
NEW	SNR/L-0050V-16CL		50	400	60	27	54				6.17
	SNR/L-0020R-22CL	SNR/L-A0020R-22CL	20	200	40	14	28	22NR/L		2	0.49
	SNR/L-0025R-22CL	SNR/L-A0025R-22CL	25	200	45	16.5	32			3	0.77
	SNR/L-0032S-22CL	SNR/L-A0032S-22CL	32	250	45	20	40				1.58
NEW	SNR/L-0040T-22CL	SNR/L-A0040T-22CL	40	300	60	24	46				2.96
NEW	SNR/L-0050V-22CL		50	400	60	29	58				6.17

無水孔Non-coolant 水	孔Coolant	_						Insert		Weight
711/3 (3B) (61) COOld (1)	SUCCOGIANT	D	L	L1	F	dmin	螺紋加工 Threading	槽加工 Grooving	parts	Kğ
SNR/L-C0020R-16CL SNR/L	E0020R-16CL	20	200	40	12	24	16NR/L	16NRG	1	0.91
SNR/L-C0025S-16CL SNR/L	E0025S-16CL	25	250	45	14.5	29				1.65

※裝插槽刀片時,加工深度及最小加工徑會因刀桿實際狀況而異(The application depth and minimum working diameter will be various according to situation of setting grooving insert.)

Insert	Spare parts	Screw	Wrench	Shim	Screw	Wrench	Clamp	Wrench
16NR/L	1	MS3512A		GXN/E16	HTM309	PL25	MC35-3V	ETF15
22NR/L	2	MS4511A	ETF20					
22NR/L	3	MS4516A	ETF20	GXN/E22	HTM412	PL30		

※ 牙刀片請參考 93-94 頁 Please refer to page 93-94 for threading insert.